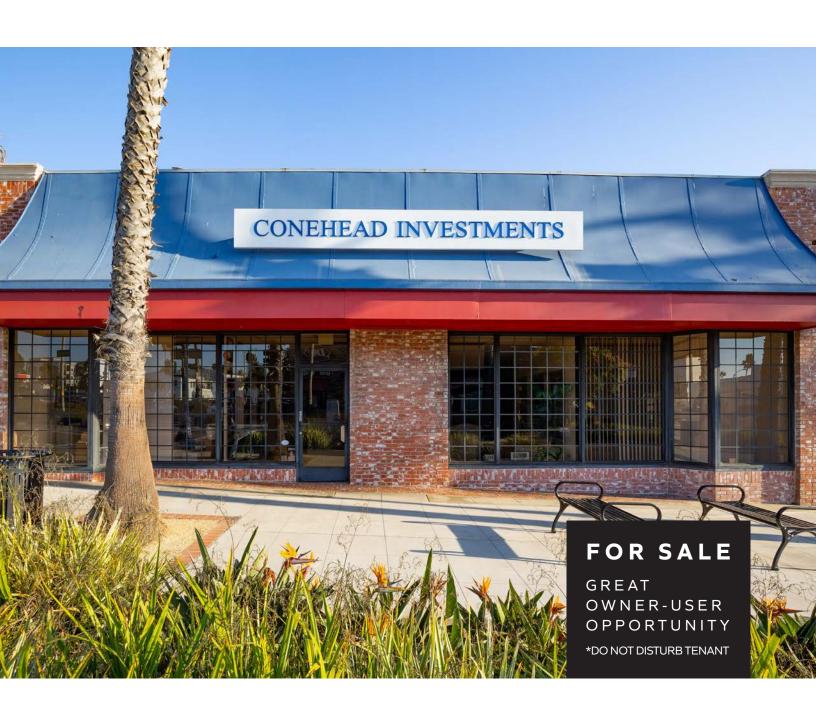
# 615 Mission Ave

Oceanside, CA 92054

FOR SALE. UNIQUE COASTAL OCEANSIDE RETAIL/OFFICE BUILDING




### **Property Features.**

+ Price: \$3,500,000

+ First Floor: 5,000 SF Lower Level: 5,000 SF

- + Positioned on the highly trafficked Mission Ave (11,000 ADT)
- + Current Tenant Lease Expiration: 11/30/25 with no renewal options. Contact broker for details.

- + Situated adjacent to free city parking lot
- + Convenient freeway access to I-5 Fwy
- + Great Owner-User or Value Add opportunity
- Walking distance to Coast Hwy, The Pier, and Oceanside High School





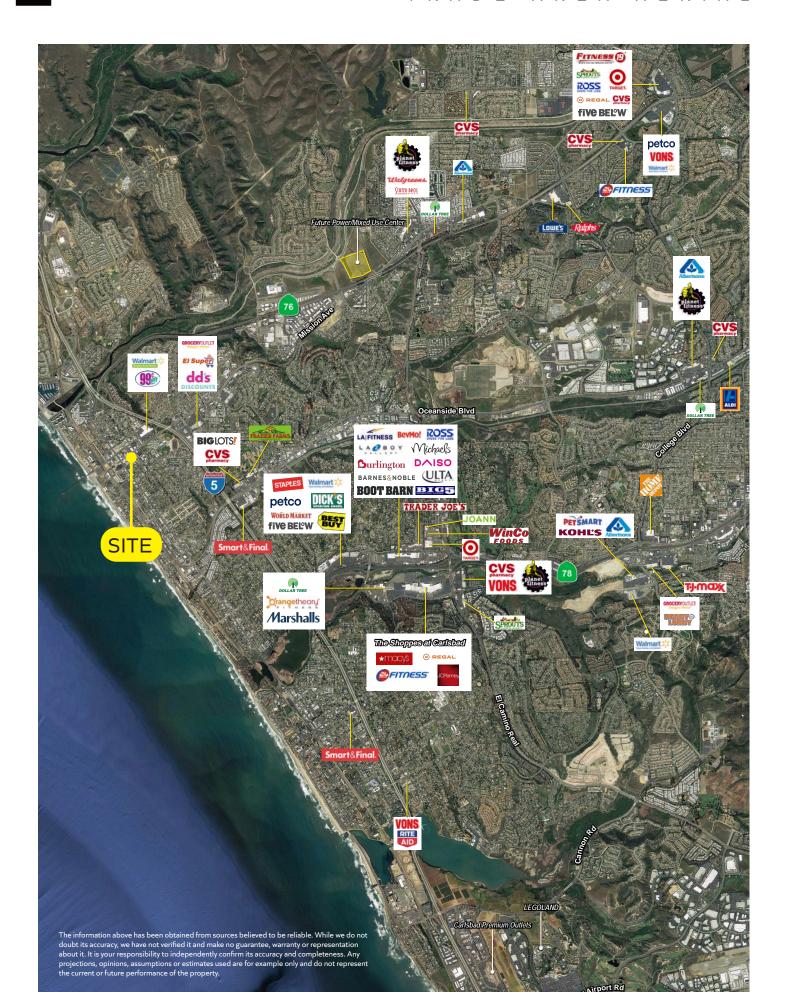
The information above has been obtained from sources believed to be reliable. While we do not doubt its accuracy, we have not verified it and make no guarantee, warranty or representation about it. It is your responsibility to independently confirm its accuracy and completeness. Any projections, opinions, assumptions or estimates used are for example only and do not represent the current or future performance of the property.











## 615 Mission Ave, Oceanside, CA 92058

POPULATION	1 mile	3 miles	5 miles
Total Population Projected Population (2028)	21,550 22,142	69,769 70,487	164,922 166,460
₱ HOUSING			
I HOUSING			
Total Households	8,770	27,007	61,955
Projected Total Households (2028)	9,099	27,484	62,803
INCOME			
Median Household Income	\$66,803	\$74,111	\$83,667
Average Household Income	\$93,372	\$103,776	\$116,362
Per Capita Income	\$38,183	\$39,952	\$43,489
Median Disposable Income	\$55,657	\$60,172	\$67,860
Average Disposable Income	\$71,014	\$77,503	\$85,227
O DAYTIME DEMOS			
Total Daytime Population	19,785	65,890	140,971
Daytime Population Workers	9,439	34,424	64,074
Daytime Population Residents	10,346	31,466	76,897
TTT RACE & ETHNICITY			
White	9,461 <b>43.90%</b>	38,696 <b>55.46%</b>	90,404 <b><i>54.82</i>%</b>
Black or African American	855 <b>3.97%</b>	2,913 <b>4.18%</b>	6,727 <b>4.08%</b>
American Indian& Alaska Native Population	397 <b>1.84%</b>	1,024 <b>1.47%</b>	2,293 <b>1.39%</b>
Asian Population Pacific Islander Population	874 <b>4.06%</b> 201 <b>0.93%</b>	3,386 <b>4.85%</b> 693 <b>0.99%</b>	11,168 <b>6.77%</b> 1,645 <b>1.00%</b>
Other Race Population	6,404 <b>29.72%</b>	12,652 <b>18.13%</b>	26,585 <b>16.12%</b>
Population of Two or More Races	3,358 <b>15.58%</b>	10,406 <b>14.91%</b>	26,099 <b>15.83%</b>
Hispanic Population	10,809 <b>50.16%</b>	26,104 <b>37.41%</b>	57,725 <b>35.00</b> %
Non-Hispanic Population	10,741 <b>49.84%</b>	43,665 <b>62.59%</b>	107,197 <b>65.00%</b>
EDUCATION			
Bachelor's Degree	2,724 <b>19.12%</b>	11,115 <b>24.21%</b>	28,862 <b>25.86%</b>
Graduate/Professional Degree	1,658 <b>11.64%</b>	5,730 <b>12.48</b> %	14,953 <b>13.40</b> %
♣ AGE			
Median Age	33.4	33.9	35.3

### RETAIL INSITE



### **Retail Insite**

Commercial Real Estate

#### **Connor Stevens**

858.369.6458 cstevens@retailinsite.net

### **Jack Avarello**

858.257.3484 javarello@retailinsite.net

405 S. Hwy 101, Ste. 150 Solana Beach, CA 92075

lic. 01206760

t. 858 523 2090

w. retailinsite.net