2510 w coast hwy

NEWPORT BEACH




THE NEIGHBORHOOD _____



The information above has been obtained from sources believed to be reliable. While we do not doubt its accuracy, we have not verified it and make no guarantee, warranty or representation about it. It is your responsibility to independently confirm its accuracy and completeness. Any projections, opinions, assumptions or estimates used are for example only and do not represent the current or future performance of the property.

 \mathbf{N}

LOCATION AERIAL ____



RI



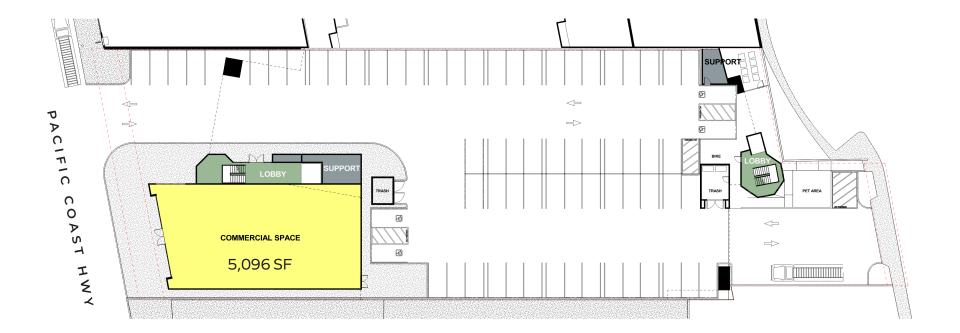


*CONCEPTUAL RENDERINGS

PROPERTY HIGHLIGHTS 2510 w coast hwy, newport beach, ca

- Prime market/restaurant opportunity located on Pacific Coast Highway in the heart of Newport Beach
 - Retail space situated among approximately 36 residential units
 - Expected delivery Q3 2025
- Close proximity to Lido Village, one of Newport's most iconic shopping and restaurant destinations, Balboa Bay Resort, and 17th St
 - Convenient access to 55 and 73 freeways

FLOOR PLAN_____



COMMERCIAL SPACE LOCATED ON GROUND FLOOR

· RESIDENTIAL UNITS LOCATED ON 2ND FLOOR

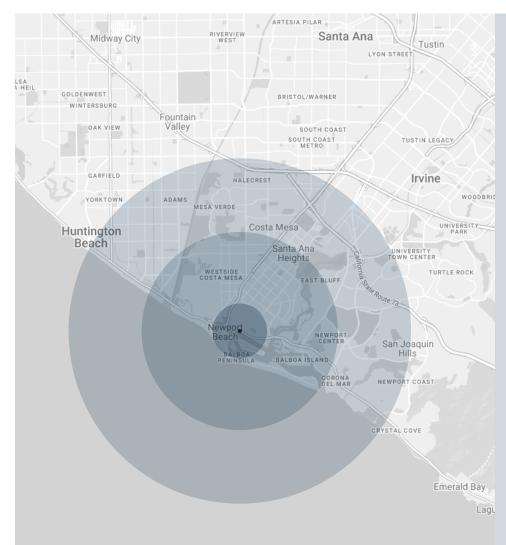
The information above has been obtained from sources believed to be reliable. While we do not doubt its accuracy, we have not verified it and make no guarantee, warranty or representation about it. It is your responsibility to independently confirm its accuracy and completeness. Any projections, opinions, assumptions or estimates used are for example only and do not represent the current or future performance of the property.

 \mathbf{R}

DEMOS

2510 W COAST HWY

NEWPORT BEACH / CALIFORNIA



Population	1 Mile	3 Miles	5 Miles
Estimated Population	19,928	110,415	238,412
Daytime Demos			
Total Daytime Population	30,071	120,894	294,713
Median Household Income			

Estimated Median Household Income	\$121,550	\$107,614	\$114,381
Median Disposable Income	\$100,675	\$87,256	\$94,198

Avg Household Income

Estimated Average Household Income	\$188,157	\$161,458	\$167,933
Average Disposable Income	\$123,197	\$109,324	\$113,671

2510 w coast hwy

NEWPORT BEACH

CHRIS HODGMAN

949.284.0223 chodgman@retailinsite.net LIC #01881298

NATALIE WARD

949.945.6281 nward@retailinsite.net LIC # 02153954

RETAIL INSITE

120 S SIERRA AVE, STE 110, SOLANA BEACH, CA 92075 · LIC #01206760 · RETAILINSITE.NET