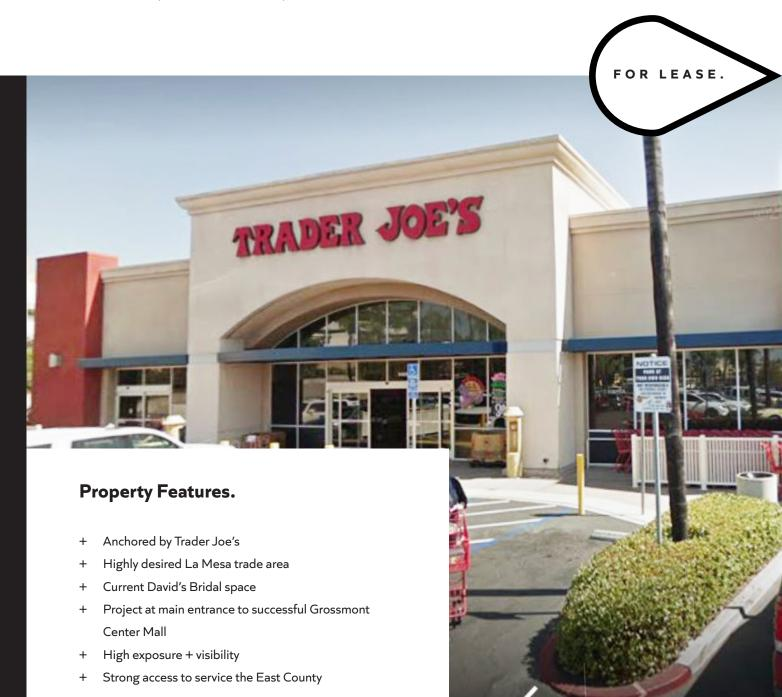
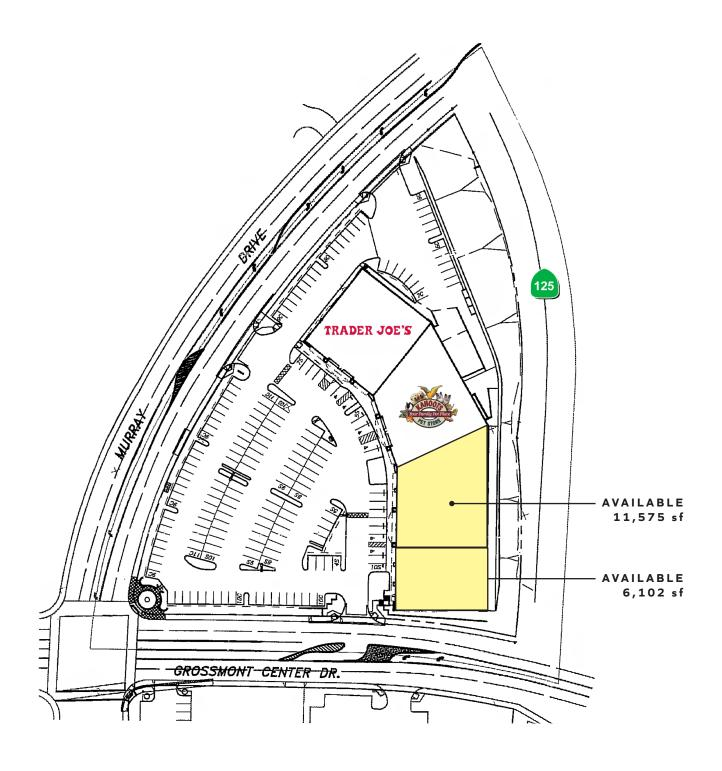
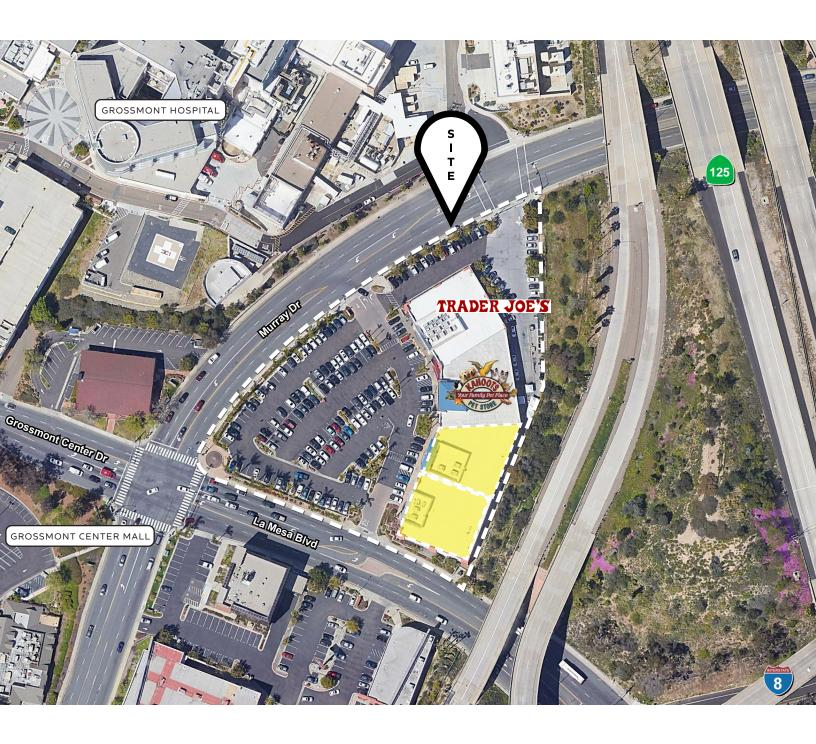
Grossmont Plaza II

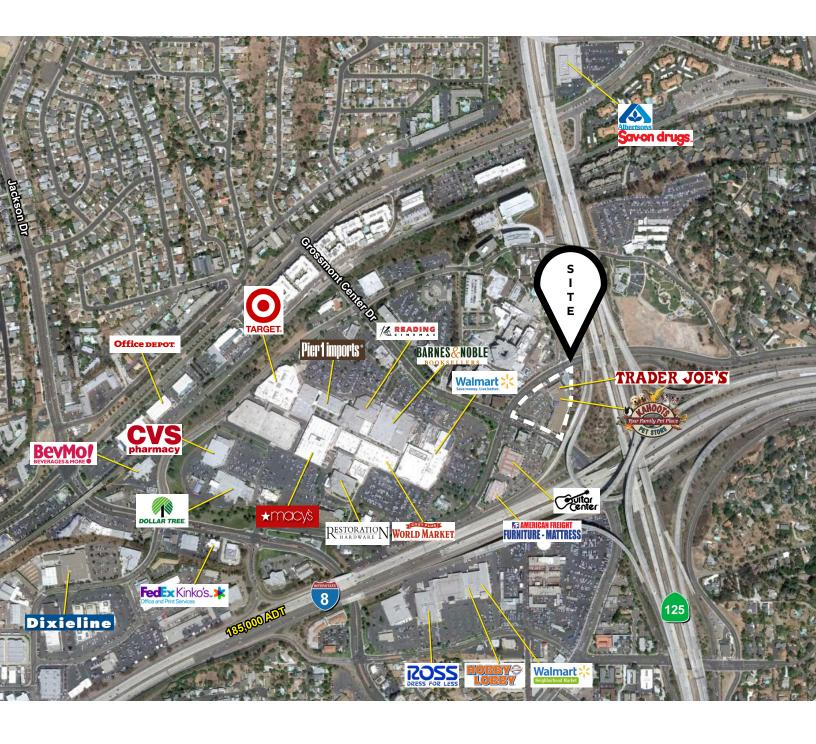
5475 Grossmont Center Drive, La Mesa, CA

FOR LEASE. 6,102 SF & 11,575 SF AVAILABLE











5475 Grossmont Center Dr, La Mesa, CA 91941

POPULATION	1 mile		3 miles		5 miles	
Total Population	15,345		155,941		437,371	
Projected Population (2022)	16,031		160,245		449,212	
housing						
Total Households	6,386		61,219		157,761	
Projected Total Households (2022)	6,650		62,744		161,599	
INCOME						
Median Household Income	\$72,933		\$69,433		\$65,793	
Average Household Income	\$94,097		\$93,780		\$88,304	
Per Capita Income	\$39,073		\$36,820		\$31,893	
Median Disposable Income	\$57,404		\$56,471		\$54,114	
Average Disposable Income	\$71,396		\$71,014		\$67,541	
Ç DAYTIME DEMOS						
Total Daytime Population	22,407		133,560		368,490	
Daytime Population Workers	14,921		54,341		141,199	
Daytime Population Residents	7,486		79,219		227,291	
TTT RACE & ETHNICITY						
White	11,372	74.11%	106,536	68.32%	272,975	62.41%
Black or African American	879	5.73%	11,828	7.58%	37,606	8.60%
American Indian& Alaska Native Population	90	0.59%	1,097	0.70%	3,145	0.72%
Asian Population	815	5.31%	9,089	5.83%	32,282	7.38%
Pacific Islander Population	60	0.39%		0.61%	2,677	0.61%
Other Race Population	,	7.52%		10.14%		13.30%
Population of Two or More Races		6.35%		6.81%		6.98%
Hispanic Population	,	23.08%	,	26.31%		30.76%
Non-Hispanic Population	11,804	76.92%	114,915	73.69%	302,823	69.24%
EDUCATION						
Bachelor's Degree	2,671	24.22%	24,578	22.27%	57,374	19.45%
Graduate/Professional Degree	1,630	14.78%	14,932	13.53%	32,742	11.10%
▲ AGE						
Median Age	37.0		38.6		36.2	



Retail Insite

Commercial Real Estate

858.523.2089 mikemoser@retailinsite.net lic. 00977876

120 S Sierra Ave, Ste. 110 Solana Beach, CA 92075

lic. 01206760

t. 858 523 2090

w. retailinsite.net

Maya Grim

Mike Moser

858.523.2094 mgrim@retailinsite.net lic. 01273486