
Don Moser. 858.523.2087. dmoser@retailinsite.net Connor Stevens. 858.369.6458 . cstevens@retailinsite.net

Grand Ave & Carlsbad Blvd Carlsbad, CA

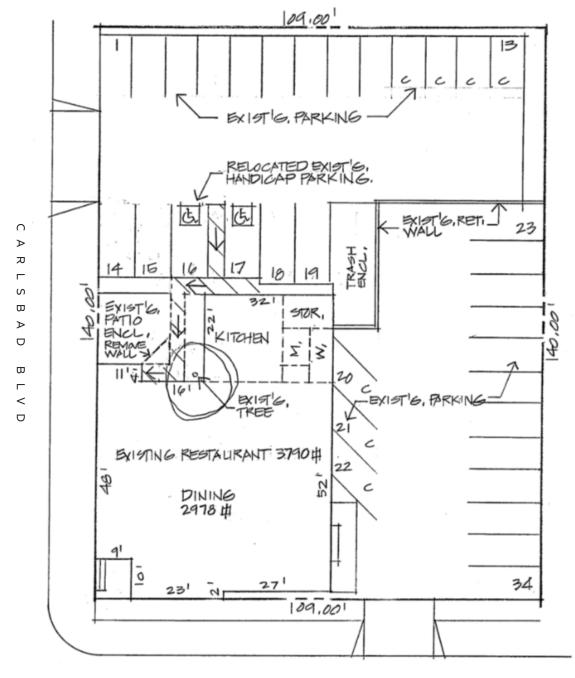
FOR LEASE. RESTAURANT SPACE AVAILABLE AT 2858 CARLSBAD BLVD, CARLSBAD, CA





Property Features.

- + Approximately 4,000 sf freestanding restaurant building
- + Property offers 32 parking stalls
- + Property can be developed into a mixed-use building per the new Village and Barrio master plan
- + Lot size: 15,260 sf
- + Opportunity to expand the existing patio into parking lot
- + Situated at the premier intersection of Carlsbad Village on Grand Ave & Carlsbad Blvd, just steps away from the beach



GRAND AVE

The information above has been obtained from sources believed to be reliable. While we do not doubt its accuracy, we have not verified it and make no guarantee, warranty or representation about it. It is your responsibility to independently confirm its accuracy and completeness. Any projections, opinions, assumptions or estimates used are for example only and do not represent the current or future performance of the property.


















2858 Carlsbad Blvd, Carlsbad, CA 92008

	1 mile	3 miles	5 miles
Total Population	12,104	64,522	160,194
Projected Population (2022)	12,442	66,200	165,051
Total Households	5,436	26,494	61,190
Projected Total Households (2022)	5,613	27,174	63,027
Median Household Income	\$77,084	\$78,703	\$75,848
Average Household Income	\$104,735	\$109,115	\$104,677
Per Capita Income	\$48,099	\$44,740	\$40,139
Median Disposable Income	\$60,519	\$62,554	\$60,399
Average Disposable Income	\$77,647	\$80,302	\$77,663
OI DAYTIME DEMOS			
Total Daytime Population	12,212	63,899	173,491
Daytime Population Workers	6,194	30,146	85,055
Daytime Population Residents	6,018	33,753	88,436
TTT RACE & ETHNICITY			
White	9,571 79.07%	48,292 74.85%	110,924 69.24%
Black or African American	197 1.63%	1,534 2.38%	5,232 3.27%
American Indian& Alaska Native Population	114 0.94%	553 0.86%	1,338 0.84%
Asian Population	450 3.72%	2,956 4.58%	10,124 6.32%
Pacific Islander Population	34 0.28% 1,183 9.77%	320 0.50% 7,431 11.52%	1,231 0.77%
Other Race Population Population of Two or More Races	555 4.59%	3,436 5.33%	22,028 13.75% 9,316 5.82%
Hispanic Population	3,578 29.56%	18,399 28.52%	52,018 32.47%
Non-Hispanic Population	8,526 70.44%	46,122 71.48%	108,175 67.53%
Bachelor's Degree	2,867 31.89%	12,777 27.26%	27,880 25.17%
Graduate/Professional Degree	1,609 17.90%	8,657 18.47%	17,304 15.62%
AGE AGE			
Median Age	38.7	39.3	37.5

RETAIL INSITE



Grand Ave & Carlsbad Blvd Carlsbad, CA

Retail Insite Commercial Real Estate

120 S Sierra Ave, Ste. 110 Solana Beach, CA 92075

lic. 01206760

t. 858 523 2090

w. retailinsite.net

Don Moser 858.523.2087 dmoser@retailinsite.net lic. 00821359

Connor Stevens

858.369.6458 cstevens@retailinsite.net lic. 02016996