

Ron Pepper

858.523.2085

rpepper@retailinsite.net

Maya Grim

858.523.2094 m

mgrim@retailinsite.net

730 Christmas Circle

AVAIL ⋗ ω Ш т 0 ד S ⋗ Ш ω Ο ע Ш Ш G Ο S σ ת Z G S Ш \cap ⊳



About The Property.



Borrego Springs is known for its hiking, horseback riding, golf, tennis, natural hot springs and other outdoor activities, this area is a destination for snowbirds. Population is around 4,000 people and is growing at a rate of about 15% annually. The average household income is over \$100,000. The subject property is located 3 miles from Anza Borrego National Park.

PROPERTY HIGHLIGHTS

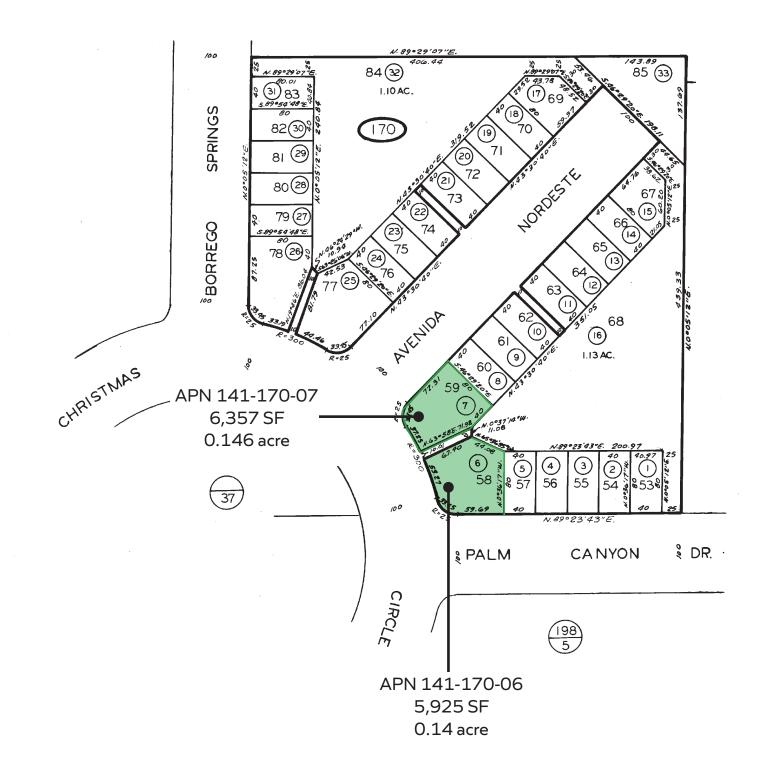
• Available For Sale - 2 parcels \pm 0.28 acres

• 1,030 SF building included

- APN 141-170-06
 5,925 SF
 0.14 acre
- APN 141-170-07
 6,357 SF
 0.146 acre
 - Zoning: C-6

• *Existing ATM to be removed

Parcel Map.

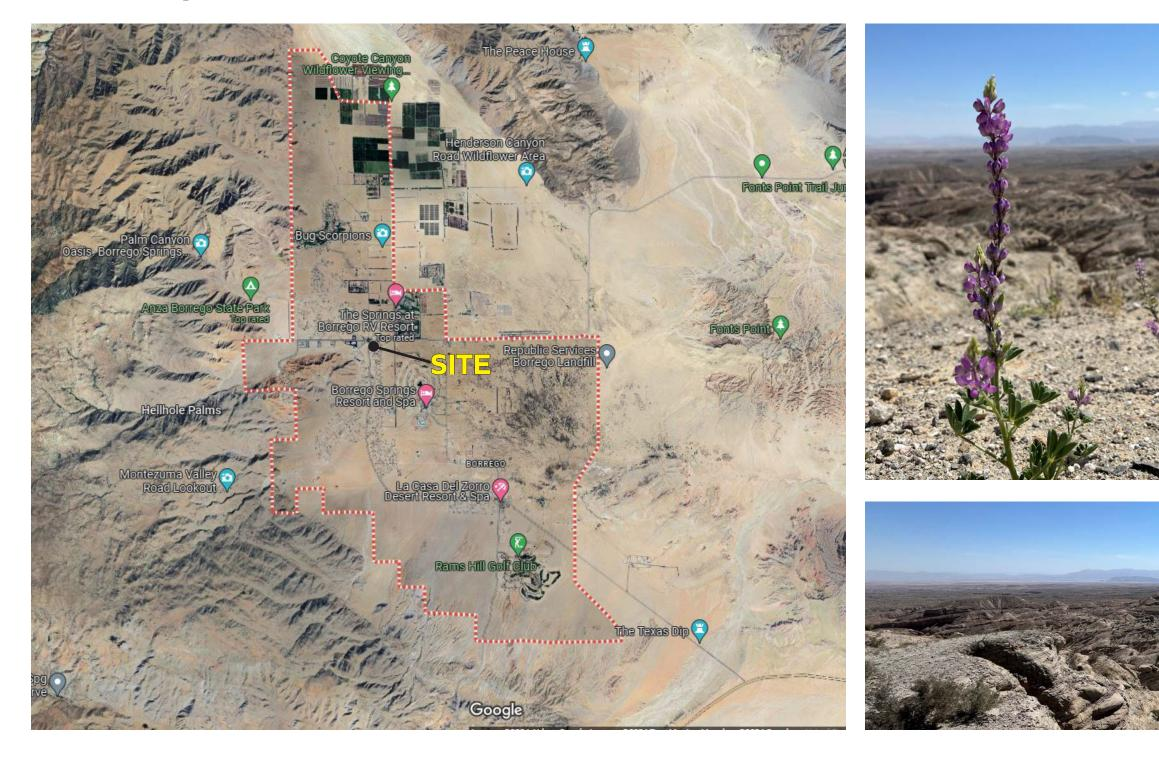






The information above has been obtained from sources believed to be reliable. While we do not doubt its accuracy, we have not verified it and make no guarantee, warranty or representation about it. It is your responsibility to independently confirm its accuracy and completeness. Any projections, opinions, assumptions or estimates used are for example only and do not represent the current or future performance of the property.

Aerial Map.







Demos.

ESTIMATED 2023 • CALCULATED USING PROPORTIONAL BLOCK GROUPS

730 Christmas Circle Dr, Borrego Springs, California, 92004

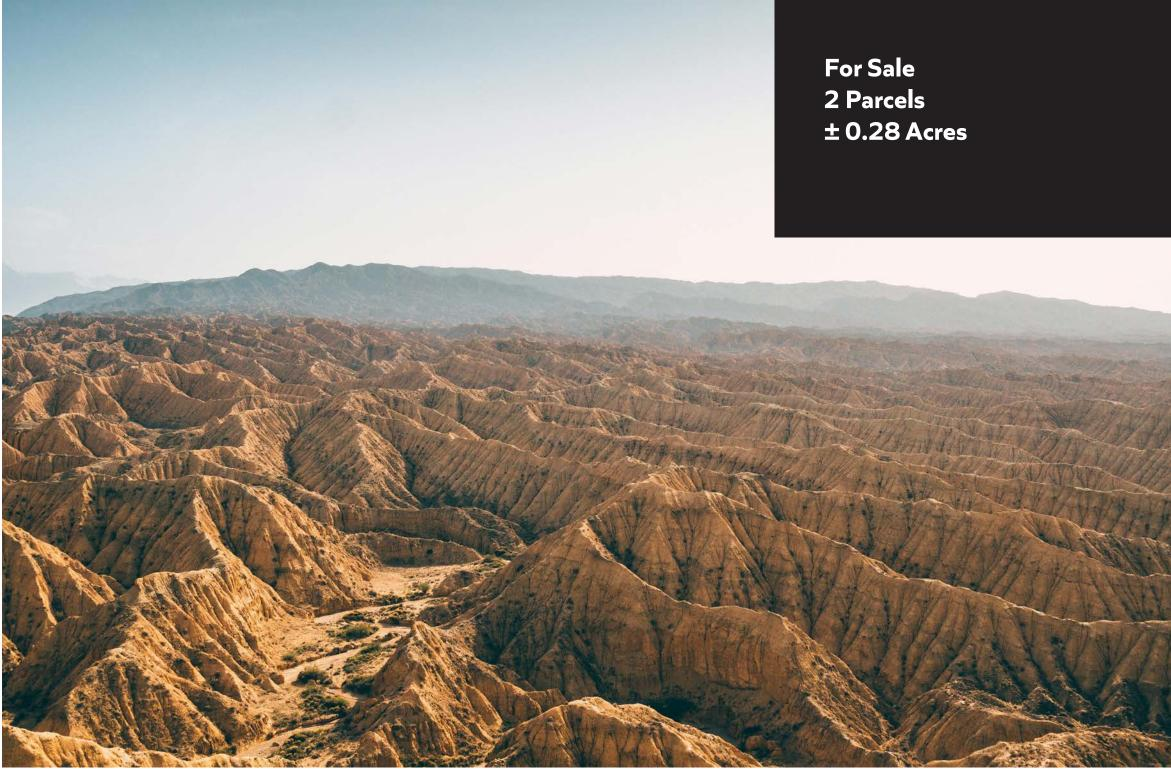
POPULATION	1 mile		3 miles		
Total Population	912		2,528		
Projected Population (2028)	890)	2,522		
Total Households	391		1,177		
Projected Total Households (2028)	384		1,186		
Median Household Income	\$110,347	,	\$91,854	Ļ	
Average Household Income	\$129,232		\$116,452		
Per Capita Income	\$58,641		\$54,717	,	
Median Disposable Income	\$89,909)	\$75,000)	
Average Disposable Income	\$95,662		\$87,199)	
IQI DAYTIME DEMOS					
Total Daytime Population	1,255	5	2,568		
Daytime Population Workers	700)	1,116		
Daytime Population Residents	555	5	1,452		
T RACE & ETHNICITY					
White	509	55.81%	1,478	58.49%	
Black or African American		0.55%		0.63%	
American Indian& Alaska Native Population	10	1.10%	28	1.11%	
Asian Population	8	0.88%	21	0.83%	
Pacific Islander Population	0	0.00%	0	0.00%	
Other Race Population	175	19.19%	460	18.20%	
Population of Two or More Races	205	22.48%	524	20.74%	
Hispanic Population	418	45.83%	1,059	41.89%	
Non-Hispanic Population	494	54.17%	1,469	58.11%	
Bachelor's Degree	135	18.80%	387	19.19%	
Graduate/Professional Degree	111	15.46%	330	16.36%	
AGE					

Median Age

59.7

5 miles 2,887 2,905 1,354 1,374 \$96,550 \$117,137 \$54,915 \$76,278 \$87,642 3,103 1,446 1,657 1,705 **59.04%** 20 **0.69%** 33 **1.14%** 24 **0.83%** 0 **0.00%** 517 **17.90%** 589 **20.39%** 1,186 **41.08%** 1,701 **58.92%** 460 **19.96%** 368 **15.97%**

730 Christmas Circle



∢

z ۲ 0

∢ ()

U z

Ľ ۵. S

0 U ш 2 2 Ο B

RETAIL INSITE RI