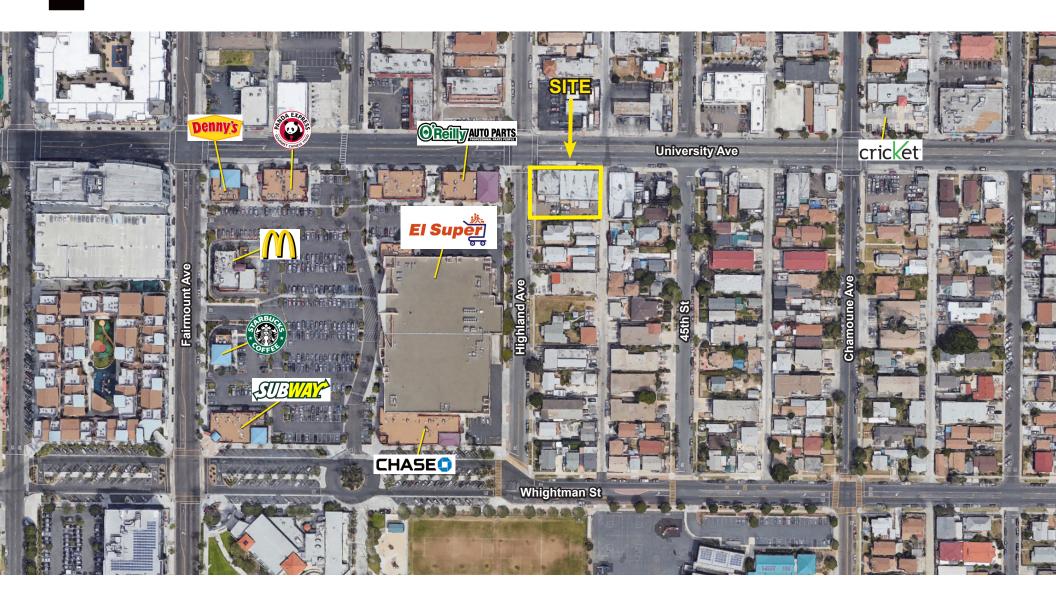


4451-61 University Ave

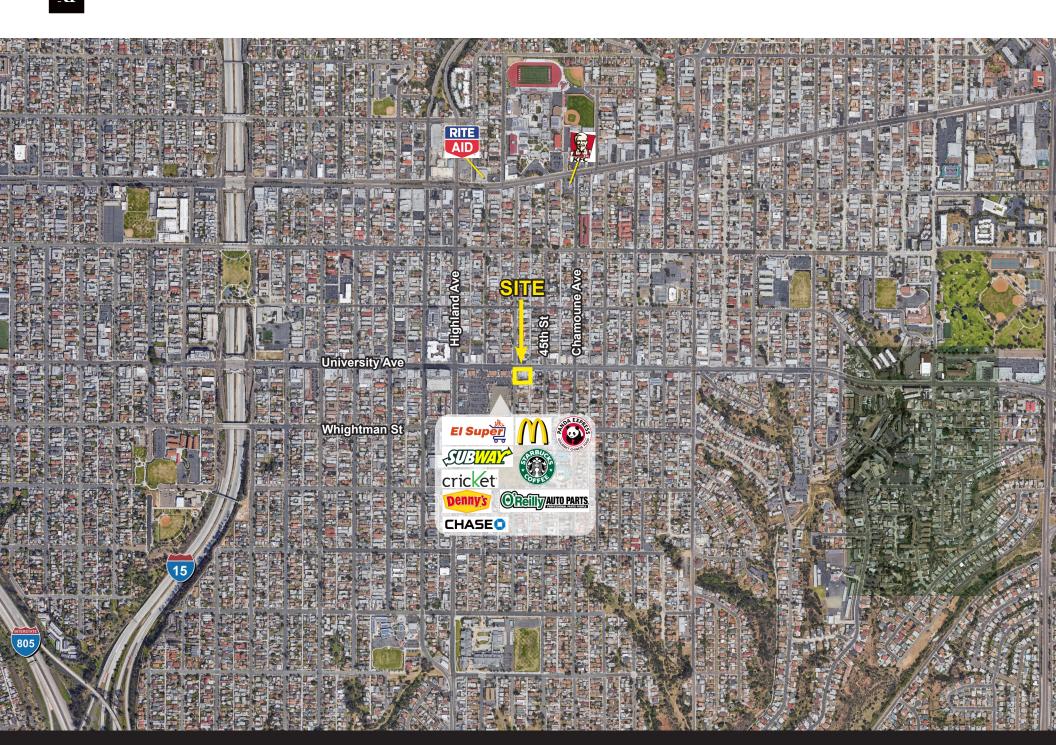
FOR LEASE | SAN DIEGO, CALIFORNIA

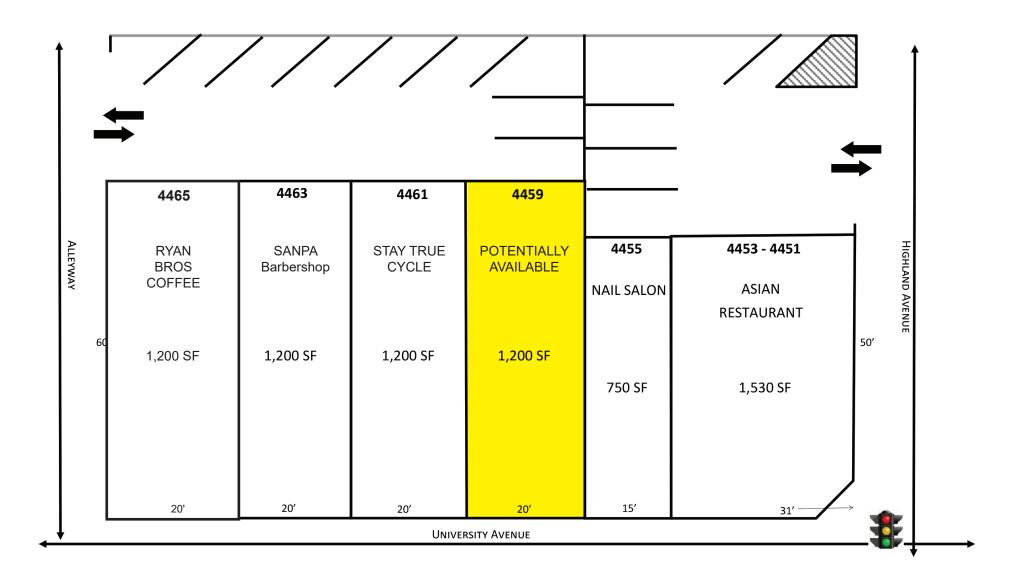




- 1,200 SF potentially available
- 7, 080 SF retail center in City Heights

- Directly adjacent to El Super anchored center
- Highly visible at signalized intersection





ESTIMATED 2024 • CALCULATED USING PROPORTIONAL BLOCK GROUPS

4451 University Ave, San Diego, California, 92105				
	Ring	s: 1, 3, 5 mile ra	ndii	
POPULATION	1 mile		3 miles	5 miles
Total Population	55,710		254,338	649,690
Projected Population (2029)	54,803		253,753	655,591
f HOUSING				
Total Households	19,566		101,919	258,451
Projected Total Households (2029)	19,734		104,005	268,645
INCOME				
Median Household Income	\$56,899		\$78,571	\$84,235
Average Household Income	\$80,018		\$108,920	\$116,784
Per Capita Income	\$28,352		\$43,706	\$46,932
Median Disposable Income	\$47,983		\$62,731	\$67,452
Average Disposable Income	\$62,208		\$79,719	\$84,149
ÝÔY DAYTIME DEMOS				
Total Daytime Population	38,573		215,819	705,075
Daytime Population Workers	10,212		100,174	404,797
Daytime Population Residents	28,361		115,645	300,278
TTT RACE & ETHNICITY				
White	11,181	20.07%	98,547 38.75 %	261,440 40.24%
Black or African American	6,466	11.61%	26,416 10.39 %	60,490 9.31%
American Indian& Alaska Native Population	934	1.68%	3,376 1.33%	8,392 1.29%
Asian Population	10,262	18.42%	32,532 12.79 %	80,770 12.43%
Pacific Islander Population	157	0.28%	1,028 0.40%	3,301 0.51%
Other Race Population	18,385	33.00%	53,792 21.15 %	134,278 20.67%
Population of Two or More Races	•	14.94%	38,648 15.20 %	•
Hispanic Population		53.87%	100,343 39.45 %	•
Non-Hispanic Population	25,700	46.13%	153,995 60.55 %	393,822 60.62%
EDUCATION				
Bachelor's Degree	6,469	17.60%	48,364 27.16%	122,860 26.28%
Graduate/Professional Degree	2,733	7.44%	26,402 14.83%	71,329 15.26%
♣ AGE				
AGE	33.8		34.6	35.9
Median Age	33.8		34.0	35.9

The information above has been obtained from sources believed to be reliable. While we do not doubt its accuracy, we have not verified it and make no guarantee, warranty or representation about it. It is your responsibility to independently confirm its accuracy and completeness. Any projections, opinions, assumptions or estimates used are for example only and do not represent the current or future performance of the property. The value of this transaction to you depends on taxand other factors which should be evaluated by your tax, financial and legal advisors. You and your advisors should conduct a careful, independent investigation of the property to determine to your satisfaction the suitability of the property for your needs.